

### LETTER FROM THE

## **DIRECTOR OF CAREER EDUCATION & COACHING**



We are grateful to the entire Texas McCombs community of faculty, staff, employers, and alumni who came together to support our MS Finance students in achieving impressive outcomes. **At graduation**, **91%** of MSF class of 2022 students had accepted an offer. Job acceptances increased to **100% by 6 months after graduation**. These outcomes highlight the resilience, tenacity, and hard work of our students and staff.

Our class of 2022 MSF students joined us in summer 2021, rising to the challenge of balancing a demanding course load with virtual and in-person recruiting. MSF class of 2022 achieved an overall starting salary average of **\$81,055** by six months after graduation.

Our team of career management professionals have adapted and improved our career curriculum and programming to **respond to the changing demands** of both the recruiting landscape and student interest. We are giving students the skills necessary to successfully launch their careers.

Additionally, we have continued to **invest in growing the MSF employer ecosystem**, and that investment is paying off in the form of newly open doors and emerging pathways to meaningful work. The following report reflects the breadth of industries and job functions secured by our graduates. As our alumni base grows, so to does our employer ecosystem, and we look forward to partnering with more companies to bring opportunity to future MSF students.

We are proud of the success of our MSF class of 2022 graduates and are glad to have contributed to that success. We look forward to seeing how our graduates go out and change the world. Hook'em!

Merri Su Ruhmann, Director of MS Career Education & Coaching



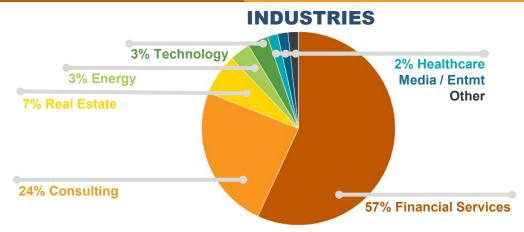


### **SALARY STATISTICS**



**\$7K AVERAGE SIGNING BONUS** 

\*Salary statistics are rounded to the nearest thousand



### **GENERAL JOB FUNCTION**

Finance	72%
Consulting	16%
Other	7%
Accounting	5%

#### FINANCE / ACCOUNTING JOB FUNCTION

Finance - Business Valuation	16
Finance - Investment Banking / Sales / Trading	8
Finance - Corporation Finance / Financial Analysis / FP&A	5
Finance - Commercial / Corporate Banking	4
Accounting	3
Finance - Venture Capital / Private Equity / LBO	2
Finance - Real Estate Development	2
Finance - Private Wealth / Asset Management	2
Finance - Corporation Finance / Corp Development / M&A	2
Finance - Investment Mgmt / Research Analyst / Portfolio Mgmt	<b>1</b>

# MSF CLASS OF 2022 EMPLOYMENT SUMMARY



Salary	Average	Median	Minimum	Maximum	Avg. Sign
Compensation	Base	Base	Base	Base	On Bonus
U.S. Citizen / Permanent Resident	\$ 81.6 K	\$ 75.0 K	\$ 47.0 K	\$ 150.0 K	\$ 7.8 K
Foreign National	I/D	I/D	I/D	I/D	I/D
Total	\$ 81.0 K	\$ 75.0 K	\$ 47.0 K	\$ 150.0 K	\$ 7.5 K

<sup>\*</sup>Salary report is based upon usable salary information on 95.5% of graduates who accepted a job offer 6 mo. after graduation.

To	p	J	0	b	T	itl	es

**BUSINESS VALUATION ANALYST** 

INVESTMENT BANKING ANALYST

FINANCIAL ANALYST

ADVISORY ASSOCIATE

Timing of	Number	AL GIAUUALIOII		6-Months Post Graduation		No Reported Offer by 6- Mo. After Graduation	
Offers & Accepts	Seeking	#	%	#	%	#	%
Job Offers							
U.S. / Permanent Resident	56	54	93%	2	3%	0	0%
Foreign National	2	1	2%	1	2%	0	0%
Total	58	55	95%	3	5%	0	0%
Job Accepts							
U.S. / Permanent Resident	56	52	90%	4	7%	0	0%
Foreign National	2	1	2%	1	2%	0	0%
Total	58	53	91%	5	9%	0	0%

<sup>\*</sup>I/D refers to instances with insufficient data.

## MSF CLASS OF 2022 HIRING COMPANIES



Alvarez	&	Marsal
---------	---	--------

**Analysis Group** 

Aon

**Avalon Advisors** 

Barclays

bpx

**Capital Commercial Investments** 

Citigroup Inc.

ClearCorrect LLC

Clearsulting

**Deloitte** 

Eightfold Al

**Equity Methods** 

Ernst & Young

**Evercore Partners** 

Exceleron

FirstBank

Formentera Partners
Generational Equity

Golden Section Ventures

Ice Miller LLP

J.P. Morgan Chase

Jones Lang LaSalle

**KPMG** 

Kroll

Macquarie Group

Morgan Stanley

McKinsey & Company

Ovintiv

Phillips 66

Picturestart

Pimco

**Pricewaterhouse Coopers** 

Prudential

**Raymond James** 

**RCLCO** 

Silicon Valley Bank

Tax Hack Accounting Group

**Texas Capital Bank** 

Truist Bank

Venturi Wealth Management

VMG Health

**West Monroe Partners** 

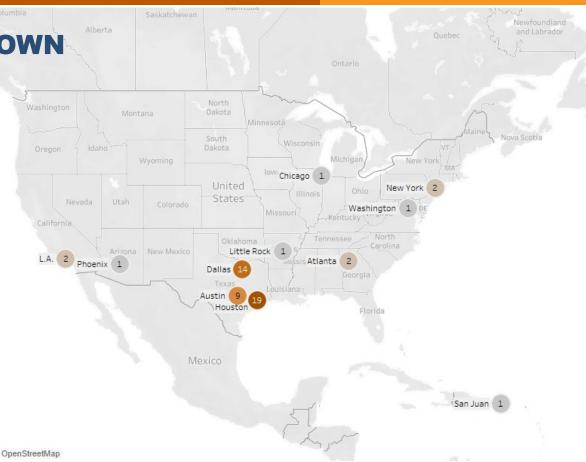
# MSF CLASS OF 2022 EMPLOYMENT SUMMARY



## JOB ACCEPTS GEOGRAPHIC BREAKDOWN

TOP METROS	#
Houston - TX	19
Dallas - TX	14
Austin - TX	9
Los Angeles - CA	2
New York - NY	2
Atlanta - GA	2

<sup>\*</sup> Accepted offers without known location are excluded from all calculations



# CLASS OF 2022 MSF PROGRAM PROFILE



## **SOURCE JOB OFFERS**



POST-PROGRAM INTENTIONS	#	%
Total Graduates	62	100%
Graduates Seeking Employment	58	93.5%
Graduates Employed	58	93.5%
No Received Offers	0	0%
Graduates Not Seeking Employment	4	6.5%
Continuing Education	3	4.8%
Starting a New Business	1	1.6%
Graduates with No Recent Information	0	0%

10 PROGRAM LENGTH

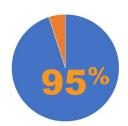
62 CLASS SIZE

PROGRAM DELIVERY

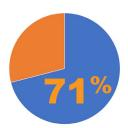
ON-SITE

## MSF CLASS PROFILE





of 2022 graduates were domestic students. The remaining 5% were international students.



of 2022 graduates are male. The remaining 29% are female

## **Top Undergraduate Majors\*\***

	1110
Technical*	22%
Business	35%
Other	43%
Total	100%

\*Technical is generally defined as non-business majors in the science and engineering disciplines. \*\*Based on the total number of students

undergraduate major information.

24
AVERAGE AGE

### **Professional Experience Prior to Enrollment\*\*\***

	#	%
One year or less	44	77%
More than one year, up to three years	9	16%
More than three years, up to five years	2	4%
More than five years	2	4%
Total	57	100%

\*\*\* Accepted offers without known Professional Experience are excluded from all calculations.

